

57000 Series Size 23 Double Stack Hybrid Linear Actuators

Greater performance in a compact size

The various patented designs deliver exceptional performance and new linear motion design opportunities. The 57000 Series is available in a wide variety of resolutions, from 0.0005-in (.0127 mm) per step to 0.005-in (.127 mm) per step. The motors can also be microstepped for even finer resolutions.

3 Available Designs

- Captive

- Non-Captive
- External Linear

The Size 23 actuator delivers thrust of up to 200 lbs. (890 N).



	Size 23 Double Stack: 57 mm (2.3-in) Hybrid Linear Actuator (1.8° Step Angle)					
	Captive	5	7M4 – –	†		
Part No.	Non-Captive	5	7L4 – –	†		
	External Linear	E5	57M4 – –	†		
	Wiring		Bipolar			
Wind	ling Voltage	Voltage 3.25 VDC 5 VDC 12 VDC				
Curren	t (RMS)/phase	3.32 A	2.16 A	0.9 A		
Resis	tance/phase	0.98 Ω	2.31 Ω	13.33 Ω		
Induc	tance/phase	2.3 mH	7.6 mH	35.0 mH		
Power	Consumption	21.6 W Total				
Ro	tor Inertia	321 gcm ²				
Insu	lation Class	Class B (Class F available)				
	Weight		32 oz (958 g)			
Insulati	on Resistance		20 MΩ			

Linear Tra		
Screw Ø.375	Order Code I.D.	
inches	mm	0000 1.5.
.0005	.0127*	3
.001	.0254*	1
.002	.0508	2
.0025	.0635	Y
.005	.127	Z

*Values truncated.

Standard motors are Class B rated for maximum temperature of 130 $^{\circ}\mathrm{C}.$

Special drive considerations may be necessary when leaving shaft fully extended or fully retracted.

[†]Part numbering information on page 4.

www.haydonkerkpittman.com

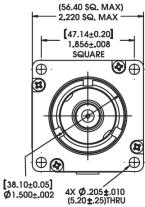


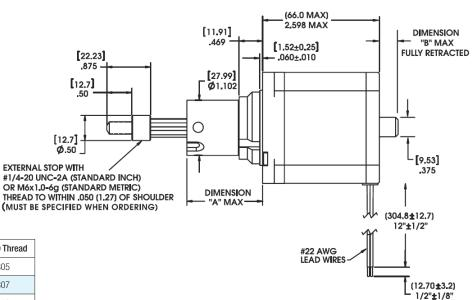
1

57000 Series • Size 23 Double Stack Stepper Motor Linear Actuators • Dimensional Drawings

Captive Lead Screw

Dimensions = (mm) inches



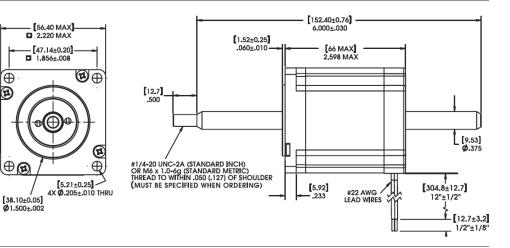


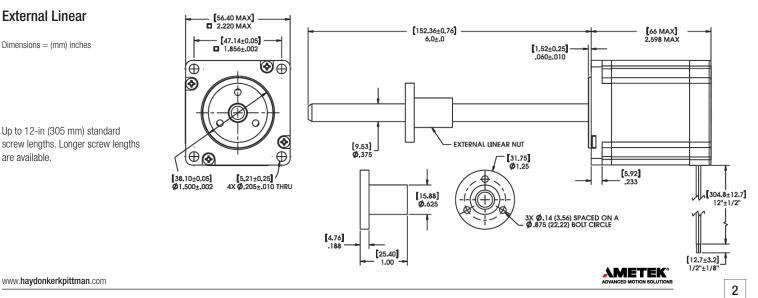
Stroke	Dim. "A"	Dim. "B"	Suffix #	M6x1.0 Thread
0.500 (12.7)	1.01 (25.7)	0 (0)	-905	-805
0.750 (19.05)	1.26 (32.0)	0.110 (2.77)	-907	-807
1.000 (25.4)	1.51 (38.4)	0.360 (7.37)	-910	-810
1.250 (31.8)	1.76 (44.7)	0.610 (15.47)	-912	-812
1.500 (38.1)	2.01 (51.1)	0.860 (21.83)	-915	-815
2.00 (50.8)	2.51 (63.8)	1.360 (34.52)	-920	-820
2.500 (63.5)	3.01 (76.5)	1.860 (47.22)	-925	-825

Non-Captive Lead Screw

Dimensions = (mm) inches

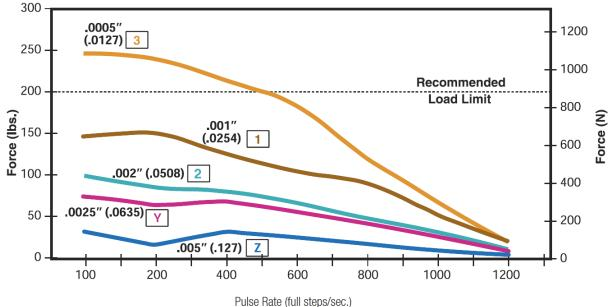
Up to 18-in (457 mm) standard screw lengths. Longer screw lengths are available.





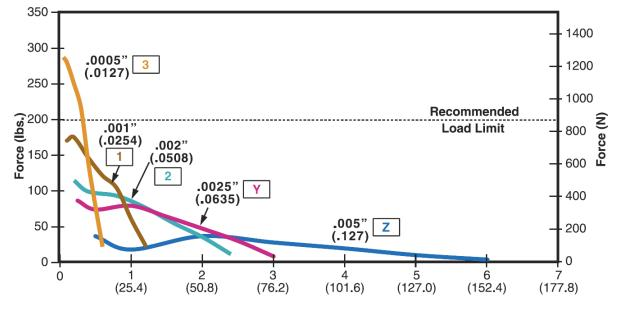
FORCE vs. PULSE RATE

- Chopper
- Bipolar
- 100% Duty Cycle
- Ø .375 (9.53) Lead Screw



FORCE vs. LINEAR VELOCITY

- Chopper
- Bipolar
- 100% Duty Cycle
- Ø .375 (9.53) Lead Screw



Linear Velocity: in./sec. (mm/sec.)

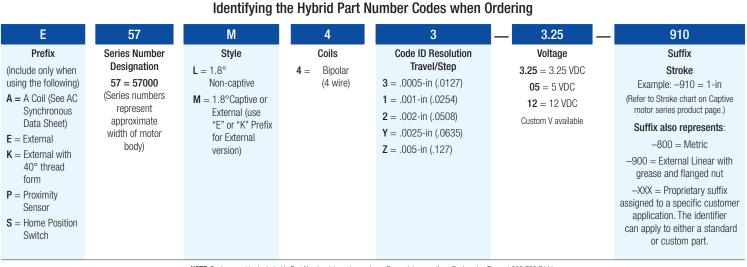
NOTE: All chopper drive curves were created with a 5 volt motor and a 75 volt power supply.

Ramping can increase the performance of a motor either by increasing the top speed or getting a heavier load accelerated up to speed faster. Also, deceleration can be used to stop the motor without overshoot.

With L/R drives peak force and speeds are reduced, using a unipolar drive will yield a further 30% force reduction.

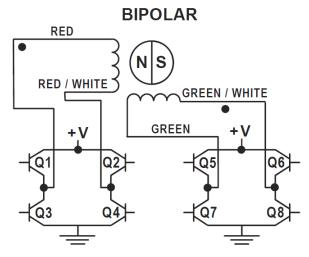
www.haydonkerkpittman.com





NOTE: Dashes must be included in Part Number (-) as shown above. For assistance call our Engineering Team at 203 756 7441.

Hybrids: Wiring



Hybrids: Stepping Sequence

	Bipolar	Q2-Q3	Q1-Q4	Q6-Q7	Q5-Q8	
EXTEND	Step					
B	1	ON	OFF	ON	OFF	
CW	2	OFF	ON	ON	OFF	CCW
	3	OFF	ON	OFF	ON	ACT
¥	4	ON	OFF	OFF	ON	RETRACT
	1	ON	OFF	ON	OFF	

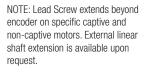
Note: Half stepping is accomplished by inserting an off state between transitioning phases.

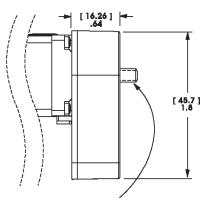
Encoders Designed for All Sizes of Hybrid Linear Actuators

All Haydon Hybrid Linear Actuators are available with specifically designed encoders for applications that require feedback. The compact optical incremental encoder design is available with two channel quadrature TTL squarewave outputs. An optional index is also available as a 3rd channel. The Size 23 encoder is offered in resolutions of 200, 400, 1,000 and 2,000 counts per revolution. Encoders are available for all motor configurations, captive, non-captive and external linear.

Simplicity and low cost make the encoders ideal for both high and low volume motion control applications. The internal monolithic electronic module converts the real-time shaft angle, speed, and direction into TTL compatible outputs. The encoder module incorporates a lensed LED light source and monolithic photodetector array with signal shaping electronics to produce the two channel bounceless TTL outputs.

57 mm 57000 Series Size 23





Differential Ended Encoder - Pinout - Size 23			
Connector Pin #	Description		
1	Ground		
2	Ground		
3	- Index		
4	+ Index		
5	Channel A –		
6	Channel A +		
7	+5 VDC Power		
8	+5 VDC Power		
9	Channel B –		
10	Channel B +		



Electrical Specifications						
Minimum Typical Maximum Un						
Input Voltage	4.5	5.0	5.5	VDC		
Output Signals	4.5	5.0	5.5	VDC		

2 channel quadrature TTL squarewave outputs.

Channel B leads A for a clockwise rotation of the rotor viewed from the encoder cover.

Tracks at speeds of 0 to 100,000 cycles/sec.

Optional index available as a 3rd channel (one pulse per revolution).

Operating Temperature					
	Minimum	Maximum			
Size 23	- 40°C (- 40°F)	100°C (212°F)			

Mechanical Specifications				
Maximum				
Acceleration	250,000 rad/sec2			
Vibration (5 Hz to 2 kHz)	20 g			

Resolution						
4 Standard Cycles Per Revolution (CPR) or Pulses Per Revolution (PPR)						
	CPR	200	400*	1000	2000	
Size 23 PPR 800 1600* 4000 8000					8000	

*Index Pulse Channel not available.

Single Ended Encoder - Pinout - Size 23					
Connector Pin # Description Connector Pin # Description					
1	Ground	4	+5 VDC Power		
2	Index (optional)	5	Channel B		
3	Channel A				





Encoder Ready Option Shown 34000 Series Size 17



Integrated Anti-Backlash Nut

Encoder Ready Option for all Hybrid Sizes

Our Hybrid Linear Actuators can now be manufactured as an Encoder Ready Actuator. Encoder Ready Actuators can be used to install several popular hollow shaft encoders. Available with an extended rotor journal and a threaded rear housing. The motor uses a proprietary manufacturing process which incorporates engineering thermoplastics in the rotor drive nut and a stainless steel Acme Lead Screw that allows the motor to be much more efficient and durable than today's more commonly used V-thread bronze nut configurations.

Extended Rotor Journal for all Hybrid Sizes

Available with an extended rotor journal. The extended rotor journal can be used for encoder installation, manual adjustment, or flag installation for a positioning sensor.

Home Position Switch for Hybrids

A miniature electronic Home Position Switch capable of monitoring the home positions of linear actuators. The switch mounts on the rear sleeve of captive linear motors and allows the user to identify start, stop or home positions.

When ordering motors with the home position switch the part number should be preceded by an "S" prefix.

End of Stroke Proximity Sensor for all Hybrid Sized

The Sensor incorporates a hall effect device, which is activated by a rare earth magnet embedded in the end of the internal screw. The compact profile of the sensor allows for installation in limited space applications. The sensor has a virtually unlimited cycle life. Special cabling and connectors can also be provided.

When ordering motors with the proximity sensor, the part number should be preceded by a "P" prefix.

Black Ice® and Kerkote® TFE Coated Lead Screws*

TFE Coated Lead Screws for applications that require a *greaseless* screw and nut interface.

A *dry* (non-lubricated) TFE coated lead screw provides improved performance in both life and thrust as compared to a conventional stainless steel lead-screw. TFE can be applied to a wide variety of lead-screw pitches and is available for our brand captive, non-captive and external linear actuators. Not available for 0.00006-in (.0015 mm) and 0.000098-in (.0025 mm) resolutions.

*Certain conditions apply.

Integrated Anti-Backlash Nut for Hybrids*

Most sizes (except Size 34) of our captive and non-captive hybrid stepper motors can be equipped with an integral anti-backlash feature. There is a normal backlash between the lead screw and integral rotor nut.

Our actuators are designed for millions of cycles. However over time, additional backlash could increase and eventually double. Haydon Kerk Integrated Anti-Backlash Nut can eliminate all backlash. Designed specifically for our captive and non-captive hybrid motors, nuts use an opposing spring force to eliminate backlash between the screw and the nut interface. The nuts will self-compensate and accommodate any wear. Our Engineers can help you select the appropriate preload for your application.



www.haydonkerkpittman.com